

LEVEL ONE ROOMS

THE WENTWORTH HALL

1: 11

Located at street level, offering as much as 20,000 sq. ft. of reinforced floor space making it the ideal choice for exhibits, tradeshows, dinners, receptions and large meetings. The Wentworth Hall is connected to a four-bay loading dock and includes a large freight elevator capable of transporting vehicles to the second and third level. Move-in and move-out times are greatly reduced with access to the Wentworth Hall via two sources; direct ramp from the loading dock and a large drive through door.

DECOR GALLERY

Located on the first floor featuring the latest decor trends in linens, centerpieces, table setting enhancements and chair covers. The Decor Gallery is open Monday to Saturday from 10:00am to 4:00pm.

LEVEL ONE RENTAL RATES

ROOM	DAY 8AM - 5PM OR ANY PART THEREOF	EVENING 6PM - 1AM OR ANY PART THEREOF	DAY & EVENING	FRIDAY & SATURDAY
Wentworth ABC & Concourse	\$2,550.00	\$2,550.00	\$4,600.00	\$5,750.00
Wentworth A	\$1,050.00	\$1,050.00	\$1,900.00	\$2,375.00
Wentworth B	\$1,050.00	\$1,050.00	\$1,900.00	\$2,375.00
Wentworth C	\$1,050.00	\$1,050.00	\$1,900.00	\$2,375.00

^{*}Rates subject to change without notice. All rates subject to applicable taxes.

The above price grid is a guideline only.

Room rental fees may vary based on a number of factors:

- 1. The total value of the daily food and beverage guarantee may decrease the associated room rental fees.
- 2. The actual setup requirements may increase the room rental fees. This would be determined by the amount of labor hours required to accomplish and strike the specific requirements for your event.
- 3. Whether the required day is a setup day or the actual event date.

Outdoor space in *Commonwealth Plaza* and *Webster Terrace* are available for seasonal use and are unique locations for a company barbeque, gathering or corporate reception.

For further details please contact your sales professional.



The Wentworth Room, located at street level, offers as much as 20,000 sq. ft. of reinforeced floor space, making it the ideal choice for exhibits, dinners, receptions, and large meetings.

The concourse runs the full length of the Wentworth room and includes a central information desk to assist patrons, refreshment bars, and a First Aid Room. It also provides direct access to the Hamilton Place Theatre.

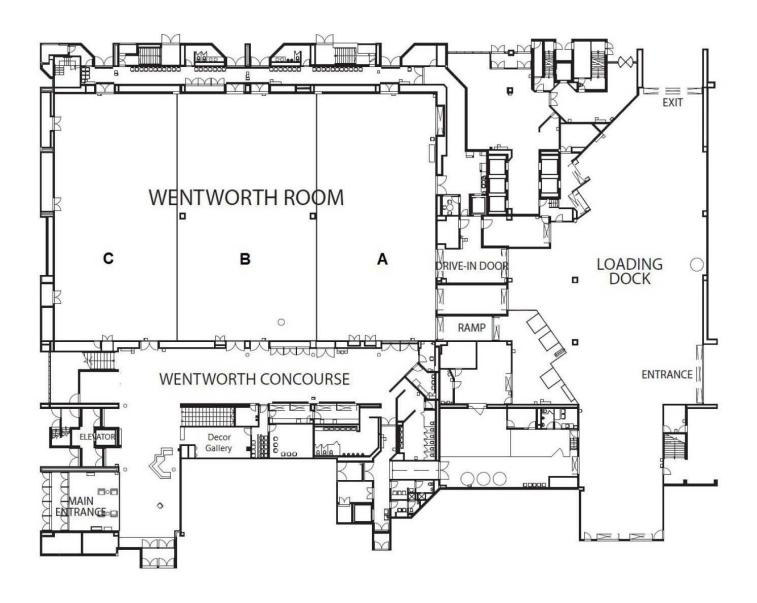
A four-bay loading dock is conveniently located on this level and includes a large freight elevator capable of transporting small vehicles to the third level. Move-in and move-out times are greatly reduced with access to the Wentworth Room via two sources; a direct ramp from the loading dock and a large drive-through door.

Visit our Decor Gallery located on the first floor and choose from the latest trends and styles to enhance your next event.

LEVEL ONE ROOM CAPACITY & MEASUREMENTS

		MAX CAPACITY								
ROOM	OOM IMPERIAL		METRIC	METRIC						
	DIM. (FT)	FT.²	DIM. (M)	M²	THEATRE	CLASS ROOM	BOOTHS 10 X 10	MILITARY	ROUNDS X10	DINNER / DANCE
Wentworth ABC & Concourse	174 'x 113' x 22'	19662	53.04 x 34.44 x 6.71	1826.66	1540	1250	121	1944	1350	1140
Wentworth A	54' x 113' x 22'	6102	16.46 x 34.44 x 6.71	566.89	480	360	39	606	400	280
Wentworth B	64' x 113' x 22'	7232	19.51 x 34.44 x 6.71	671.87	560	408	38	707	400	330
Wentworth C	56' x 113' x 22'	6328	17.07 x 34.44 x 6.71	587.89	500	360	39	631	400	280
Wentworth AB	118' x 113' x 22'	13334	35.97 x 34.44 x 6.71	1238.77	1040	768	75	1313	900	650
Wentworth BC	120' x 113' x 22'	13560	36.58 x 34.44 x 6.71	1259.77	1060	768	75	1338	900	700

LEVEL ONE FLOOR PLAN





LEVEL TWO ROOMS

THE ALBION BALLROOM

Featuring 4,000 sq. ft. with divider walls that can separate into three concurrent break out areas, each with its own private entrance.

BREAK OUT ROOMS

Our second floor provides flexibility for meeting planners with the potential of eleven break out rooms.

ROOM 201

Ideally suited as a trade show/convention office. A large picture window overlooks the Wentworth Hall and provided a birds eyeview of the activity below. Simply draw the curtains and the room is instantly converted into a tasteful private meeting area.

THE COMMONWEALTH PLAZA

Amazing outdoor space directly located off of the second floor level. This unique space is available for barbeques, receptions, dinners and any other outdoor activities.

SPACIOUS CORRIDORS

Ideally situated throughout the second level, over-looking the grand foyer or the stunning City of Hamilton, any of these areas can be converted into unique reception space.

LEVEL TWO RENTAL RATES

ROOM	DAY 8AM - 5PM OR ANY PART THEREOF	EVENING 6PM - IAM OR ANY PART THEREOF	DAY & EVENING	FRIDAY & SATURDAY
Room 200	\$250.00	\$250.00	\$450.00	\$575.00
Room 201	\$250.00	\$250.00	\$450.00	\$575.00
Room 202	\$350.00	\$350.00	\$650.00	\$800.00
Room 203	\$330.00	\$330.00	\$600.00	\$750.00
Room 204	\$120.00	\$120.00	\$225.00	\$275.00
Room 205	\$250.00	\$250.00	\$450.00	\$575.00
Room 206	\$250.00	\$250.00	\$450.00	\$575.00
Room 207	\$350.00	\$350.00	\$600.00	\$800.00
Albion ABC	\$1,150.00	\$1,150.00	\$2,100.00	\$2,600.00
Albion A	\$525.00	\$525.00	\$950.00	\$1,200.00
Albion B	\$525.00	\$525.00	\$950.00	\$1,200.00
Albion C	\$525.00	\$525.00	\$950.00	\$1,200.00

^{*}Rates subject to change without notice. All rates subject to applicable taxes.

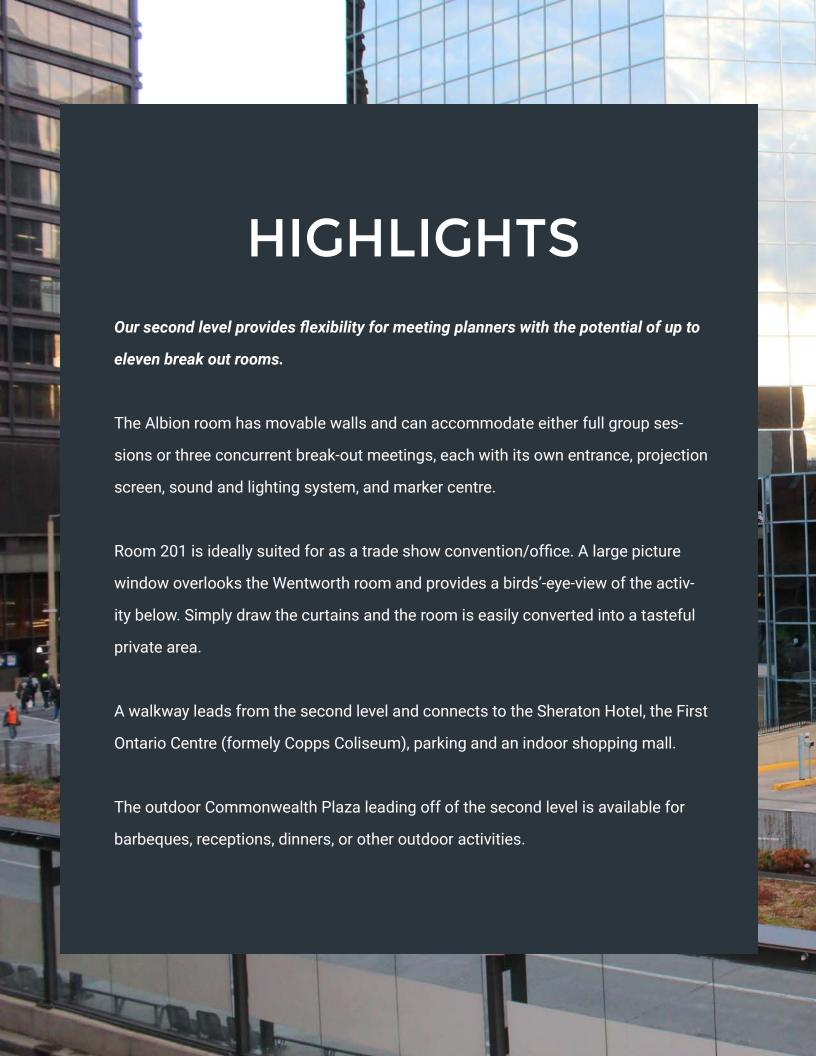
The above price grid is a guideline only.

Room rental fees may vary based on a number of factors:

- 1. The total value of the daily food and beverage guarantee may decrease the associated room rental fees.
- 2. The actual setup requirements may increase the room rental fees. This would be determined by the amount of labor hours required to accomplish and strike the specific requirements for your event.
- 3. Whether the required day is a setup day or the actual event date.

Outdoor space in *Commonwealth Plaza* and *Webster Terrace* are available for seasonal use and are unique locations for a company barbeque, gathering or corporate reception.

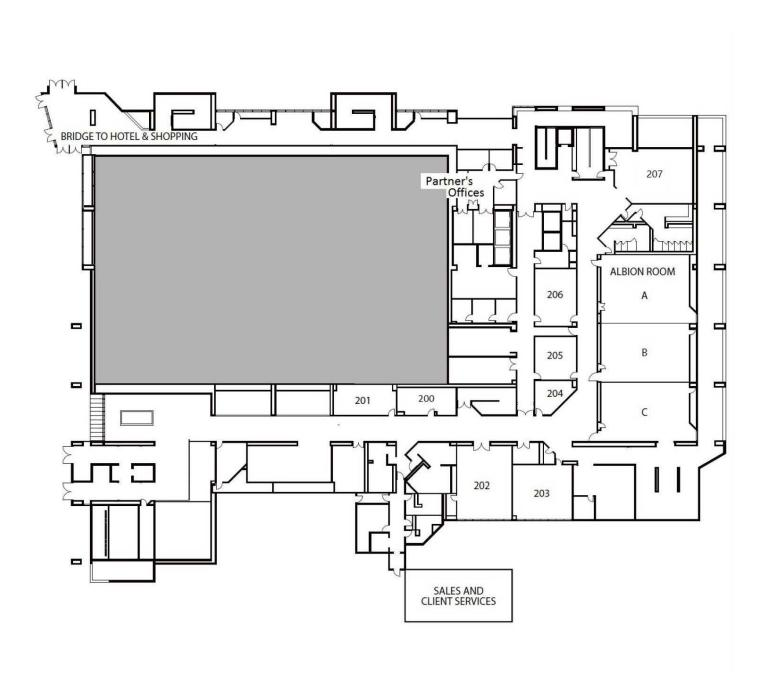
For further details please contact your sales professional.



LEVEL TWO ROOM CAPACITY & MEASUREMENTS

	MEASUREMENTS					MAX CAPACITY						
ROOM	IMPERIAI	L	METRIC									
	DIM. (FT)	FT.²	DIM. (M)	M²	THEATRE	CLASS ROOM	HALLOW SQAURE	U- SHAPE	BOARD ROOM	ROUNDS X10	DINNER / DANCE	
200	31' x 15' x 10'	465	9.45 x 4.57 x 3.05	43.20	48	30	22	19	18	30		
201	31' x 15' x 10'	465	9.45 x 4.57 x 3.05	43.20	48	30	22	19	18	30		
202	27' x 35' x 10'	945	8.23 x 10.67 x 3.05	87.80	80	50	30	24	24	50	40	
203	30' x 26' x 10'	780	9.14 x 7.92 x 3.05	72.46	67	45	28	24	20	40		
204					15				8	10		
205	20' x 21' x 10'	420	6.10 x 6.40 x 3.05	39.02	40	18	20	16	14	30		
206	20' x 28' x 10'	560	6.10 x 8.53 x 3.05	52.03					14			
207	26' x 36' 7'10"	936	7.92 x 10.97 x 2.39	86.96	80	50	30	24	24	50		
Albion ABC	90' x 43' x 10'	3870	27.43 x 13.11 x 3.05	359.53	420	210				240	180	
Albion A	34' x 43' x 10'	1462	10.36 x 13.11 x 3.05	135.82	120	80	34	30	34	90		
Albion B	29' x 43' x 10'	1247	8.84 x 13.11 x 3.05	115.85	105	80	34	30	34	90		
Albion C	27' x 43' x 10'	1161	8.23 x 13.11 x 3.05	107.86	96	80	34	30	34	80		
Albion AB	63' x 43' x 10'	2709	19.20 x 13.11 x 3.05	251.67	224	140				180		
Albion BC	56' x 43' x 10'	2408	17.07 x 13.11 x 3.05	223.71	200	140				170	110	

LEVEL TWO FLOOR PLAN





LEVEL THREE ROOMS

CHEDOKE BALLROOM

Offering up to 20,000 sq. ft. and elegantly appointed with stunning crystal chandeliers, 25 foot ceilings and adjustable walls which provide maximum felxibility for conventions, conferences, meetings, breakout sessions, receptions, exhibits, galas and banquets. Lighting options in the room allow for the creation of the perfect ambiance.

WEBSTER BALLROOM & LOUNGE

Located on the third level. A uniquely versatile location suitable for a variety of events; the adjacent lounge overlooks the magnificent views of downtown Hamilton. Perfect for cocktail receptions and includes its own built-in private bar.

WEBSTER TERRACE

A perfect outdoor compliment to our Webster Ballroom & Lounge. Featuring mood lighting, stunning florals, bistro tables and chairs, and a beautiful vista of downtown Hamilton.

ROOM 314

Located on the third level and consists of 1,330 sq. ft. suitable for meetings, breakout space, VIP receptions or the perfect green room.

LEVEL THREE RENTAL RATES

ROOM	DAY 8AM - 5PM OR ANY PART THEREOF	EVENING 6PM - 1AM OR ANY PART THEREOF	DAY & EVENING	FRIDAY & SATURDAY
Chedoke ABC & Foyer	\$3,400.00	\$3,400.00	\$6,120.00	\$7,650.00
Chedoke A	\$1,275.00	\$1,275.00	\$2,300.00	\$2,875.00
Chedoke B	\$1,275.00	\$1,275.00	\$2,300.00	\$2,875.00
Chedoke C	\$1,275.00	\$1,275.00	\$2,300.00	\$2,875.00
Room 314	\$525.00	\$525.00	\$950.00	\$1,200.00
Webster ABC & Lounge	\$1,275.00	\$1,275.00	\$2,300.00	\$2,875.00
Webster A	\$575.00	\$575.00	\$1,050.00	\$1,300.00
Webster B	\$575.00	\$575.00	\$1,050.00	\$1,300.00
Webster C	\$575.00	\$575.00	\$1,050.00	\$1,300.00

^{*}Rates subject to change without notice. All rates subject to applicable taxes.

The above price grid is a guideline only.

Room rental fees may vary based on a number of factors:

- 1. The total value of the daily food and beverage guarantee may decrease the associated room rental fees.
- 2. The actual setup requirements may increase the room rental fees. This would be determined by the amount of labor hours required to accomplish and strike the specific requirements for your event.
- 3. Whether the required day is a setup day or the actual event date.

Outdoor space in *Commonwealth Plaza* and *Webster Terrace* are available for seasonal use and are unique locations for a company barbeque, gathering or corporate reception.

For further details please contact your sales professional.



LEVEL THREE ROOM CAPACITY & MEASUREMENTS

	MEASUREMENTS					MAX CAPACITY								
ROOM	IMPERIAL		METRIC											
	DIM. (FT)	FT.²	DIM. (M)	M²	THEATRE	CLASS ROOM	HOLLOW SQUARE	U- SHAPE	BOARD ROOM	BOOTHS 10 X 10	MILITARY	ROUNDS X10	DINNER / DANCE	
Chedoke ABC & Foyer	174' x 113' x 25'	19662	53.04 x 34.44 x 7.62	1826.66	1541	1350				102	1946	1350	1140	
Chedoke A	54' x 113' x 25'	6102	16.46 x 34.44 x 7.62	566.88	479	360				37	618	400	280	
Chedoke B	60' x 113' x 25'	6780	18.29 x 34.44 x 7.62	629.91	520	408				37	611	400	300	
Chedoke C	60' x 113' x 25'	6780	18.29 x 34.44 x 7.62	629.91	533	408				37	674	400	300	
Chedoke AB	114' x 113' x 25'	12882	34.74 x 34.44 x 7.62	1196.45	1000	768				64	1200	900	650	
Chedoke BC	120' x 113' x 25'	13560	36.58 x 34.44 x 7.62	1259.77	1053	816				74	1300	900	700	
Room 314	35' x 38' x 10'	1330	10.67 x 11.58 x 3.05	123.56	125	85	36	26	30			100	60	
Webster ABC & Lounge	84' x 55' x 12'	4620	25.60 x 16.76 x 3.66	429.21	525	270				25		280	240	
Webster A	28' x 55' x 12'	1540	8.53 x 16.76 x 3.66	143.07	132	100	44	38	46	8		100		
Webster B	29' x 55' x 12'	1595	8.84 x 16.76 x 3.66	148.18	143	100	44	38	46	8		100		
Webster C	27' x 55' x 12'	1485	8.23 x 16.76 x 3.66	137.96	132	100	44	38	46	7		100		
Webster AB	57' x 55' x 12'	3135	17.37 x 16.76 x 3.66	291.25	275	200				16		200		
Webster BC	56' x 55' x 12'	3080	17.07 x 16.76 x 3.66	286.14	275	200				16		200	140	

LEVEL THREE FLOOR PLAN

